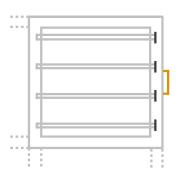


sales@engineeredairtreatment.co.uk

GAS RETENTION DAMPERS

Information & Spec Sheet







DESIGN

Gas retention Dampers are otherwise known as low leakage Dampers. Used in situations when leakage is an issue, for example in fire suppression systems or cold air environments.

Whilst the damper is not Fire Rate it could be used on conjunction with a Fire Damper, which would be more economic in some cases then a Motorised Smoke/Fire Damper.

The robust Frames of 2mm means they are suitable for heavy Duty assemblies as well as lighter HVAC installations. Our Damper designs have been tried and tested for over 35 years.

Also known as Low Leakage Dampers.



All Engineered Air Treatment Damper designs have been tried and tested for over 35 years.

FEATURES

- Manufactured from tried & tested designs
- Flexible Flange arrangements and depth requirements
- Dampers Mechanism is easily accessible for Maintenance
- Dampers in Dry environment have very little maintenance requirements
- 2 Year warranty from date of despatch,
- Excellent Customer Service from Engineers that have manufactured the dampers they sell. Our Sales staff have over 30 years' experience.
- Tested to BS EN 1751:1999 Class 2 Closed blade leakage.
 Tested to BS EN 1751:1999 Class C Casing Leakage.
 - Experience in passing Gas retention Integrity tests.

All materials used are class 'A' Fully traceable as part of ISO 9001





STANDARD LAYOUT

MATERIALS Pre-Galvanised M.S. to BS EN 10346 2015 DX51D

CASING 2mm Fully Welded and Cleaned for Smoother finish Coated in silver enamel

QD8 (C3 Class top coat)

BLADES 0.8mm 'Z' Type Double Skinned, parallel opening standard

SHIMS ST/ST Spring Loaded

SPINDLES Stainless Steel

HARDWARE BZP

BUSHES Phosphur Bronze Bushes

MESH 1/2" x16g Mesh Fingerguard ideal for keeping fingers and pests out

FINISH Self colour- All welds dressed and Coated in Silver enamel QD8 (C3

Class top coat)

OPTIONS FOR MATERIALS

MATERIALS Zintec, Aluminium, marine grade Aluminium, 304, 316 Stainless Steel

CASING 2mm, 3mm to 6mm

BLADES 0.7 to 1.5mm 'Z' Type Double Skinned, parallel opening standard

SPINDLES 304 or 316 Stainless Steel

HARDWARE A2 and A4

BUSHES Phosphor Bronze, SFL Bearings, St/st Teflon lined - Take Note That Leakages are with

Phosphor Bronze.

MESH 1" Sq, 3mm and we can fit security bars

INSULATED Styrofoam insulation available depending on U Value required,

we can supply to 10mm = 2.08 U Value, 25mm =1.08 U value, 50mm= 0.53 U value.

ADDITIONAL DAMPER INFORMATION

Engineered Air Treatment Ltd. Pride themselves on solving Damper issues and due to the many options available we would recommend contacting our sales team who would also assist where possible.



We have experience of supplying dampers from -30°C to +80°C



Approx **30Kg's per m**². We can supply lifting eyes if required.



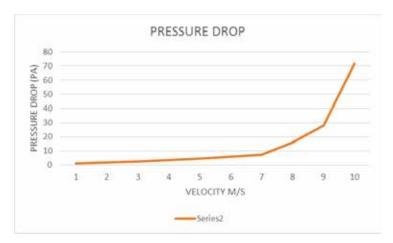
Please see graph overleaf



Minimum **150mm**, maximum **2000mm** Module size,For bigger sizes speak to sales staff.

PRESSURE DROP

Chart based on Standard Blades and at Air at 15 Deg C



TESTS

They have been tested by BSRIA using standards BSEN1751:1999 class 2 (see test report 53356-1)

IN CONCLUSION:

Classification of closed Blades Leakage

According to Annex B of BSEN1751:1999 the sample tested conforms to Class 2 rated in 4 Classes, 4 being the best rating

Classification of Case Leakage

According to Annex B of BSEN1751:1999 the sample tested conforms to Class C rated in 3 Classes, 3 being the best rating

Notes- Dampers have been tested and passed pressure tests on containers for 10 to 20 minutes. Due to the nature of the tests we can not guarantee a time.

OPTIONAL EXTRAS

Option for Atex Rating

External Micro switches

Viewing windows

Lifting Eyes

Mesh Bird Guard and Insect Mesh

Fan Plenum boxes can also be supplied to the rear of the Dampers

Qualified to Construction standards with Welder certs, procedures and tests available

External visual indicators

Covers over the Actuators and Mechanisms

Powdercoated Finish

Aluminium Blades available

Flanges can be drilled to Suit and be 40mm to 100mm

ACTUATORS

Various Arrange of Actuators can be fitted to the Dampers, Complete Belimo Range, Schischek. Rotork, Pneumatic, hydraulics, Gas Trip close with manual Reset.

We supply as standard Belimo SFA or SFA-S2 Dual Voltage Motor open/Spring failsafe Close

Technical data Electrical data Functional data



Spring return actuator with emergency function for adjusting air dampers in ventilation and air conditioning systems in buildings

Safety

- · For air dampers up to approx. 4 m2
- Torque 20 Nm
- Nominal voltage
 AC 24 ... 240 V / DC 24 ... 125 V
- Control: Open-close
- · Two integrated auxiliary switches

Nominal voltage	AC 24 240 V, 50/60 Hz / DC 24 125 V
Nominal voltage range	AC 19,2 264 V / DC 21,6 137,5 V
Power consumption In operation At rest For wire sizing	7 W @ nominal torque 3.5 W 18 VA
Auxiliary switch	2 x SPDT, 1 mA 3 (0.5) A, AC 250 V (1 x fix 10% / 1 x adjustable 10 90%)
Connection Motor Auxiliary switch	Cable 1 m, 2 x 0.75 mm ² Cable 1 m, 6 x 0.75 mm ²
Torque Motor Spring return	Min. 20 Nm @ nominal voltage Min. 20 Nm
Direction of rotation	Can be selected by mounting L / R
Manual override	With hand crank and interlocking switch
Angle of rotation	Max. 95°⊲, can be limited with adjustable mechanical end stop
Running time Motor Spring return	≤75 s (0 20 Nm) 20 s @ –20 50°C / max. 60 s @ –30°C
Sound power level Motor Spring return	≤45 dB (A) ≤62 dB (A)
Service life	Min. 60,000 emergency positions
Position indication	Mechanical
Protection class	II Totally insulated □
Degree of protection	IP54 NEMA2, UL Enclosure Type 2
EMC Low-voltage directive	CE according to 2004/108/EC CE according to 2006/95/EC
Certification	Certified to IEC/EN 60730-1 and IEC/EN 60730-2-14 cULus according to UL 60730-1A and UL 60730-2-14 and CAN/CSA E60730-1:02
Mode of operation	Type 1.AA.B
Rated impulse voltage Actuator Auxiliary switch	4 kV 2.5 kV
Control pollution degree	3
Ambient temperature	-30 +50°C
Non-operating temperature	-40 +80°C
Ambient humidity	95% r.h., non-condensating
Maintenance	Maintenance-free
Dimensions	See «Dimensions» on page 3
Weight	Approx. 2.4 kg

Dimensions / Weight

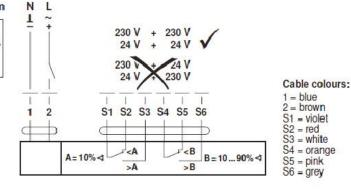
Wiring diagram

Notes

Caution: Power supply voltage possible!

Electrical installation

Parallel connection of other actuators possible.
 Note the performance data.





Engineered Air Treatment are proud of our quality record which allows us to have complete confidence in the products we offer. We adhere to our ISO9001 accreditation and install these values into our valuable employees. This confidence allows us to offer a 2 year warranty with all our products.

We also have complete traceability and files over 20 years old to look back on. We are a can do company.

CE Marking for Standard Gas Retention Dampers

The CE marking shall be the only marking which attests the conformity of the product with the applicable requirements of the relevant Community harmonisation legislation providing for its affixing"

There is also currently no relevant Community Harmonisation Legislation for a standard damper to adhere to and so CE marking to an official European standard is not possible.

CE Marking is required if dampers are Classed as fire rated safety products or according the building regulation 2016 a supporting the structure of the building, that is unless it comes into the Bespoke construction Section of the legislation and then due care and diligence needs to be illustrated.

This is our own interpretation of the current legislation and would react accordingly if required by law.

Engineered Air Treatment Ltd are a ISO9001: 2015 certified company, and can offer full material certification and traceability. We can also issue Certificate of Conformity, stating that we have supplied as ordered. We also supply EC Declaration of Incorporation with our products.